





#### **FEATURES:**


- 304 Stainless Steel Welded and Polished Pans and Optional End and 1" Square Tube Construction
- Removable Perforated Pan Inserts
- Comes with Drain and 8 Foot Drain Tube
- Designed to Bolt to Floor
- Optional: Single Overshelves Designed to be Attached to the End of a Bar. For Full Length Leg that can be Mounted to the Floor, Note as "Full". Contact Factory.
- Optional: Stainless Steel Solid End Panel to Attach to Square Tube. Contact Factory.
- Optional: Custom Sizes Available. Contact Factory.

#### **MODEL NUMBERS:**

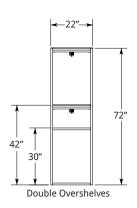
Description	Model
Single Overshelf	SS72
	SS74
	SS101
	SS104
Double Overshelf	DS46

# **OVERSHELVES**

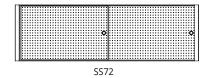
## SIDE VIEW:



# SIDE VIEW:



## TOP VIEW:

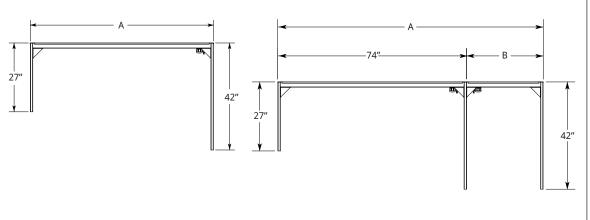




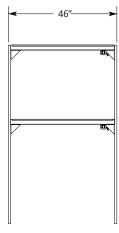
# TOP VIEW:



## FRONT VIEW:



FRONT	VIEW:



Model	А
SS72	72
SS74	74

Model	А	В
SS101	101	27
SS104	104	30

Note: For Full Length Leg that can be Mounted to the Floor, Note as "Full". Contact Factory.

LaCrosse has a policy of continous product improvement, and reserves the right to change design and specifications without notice.